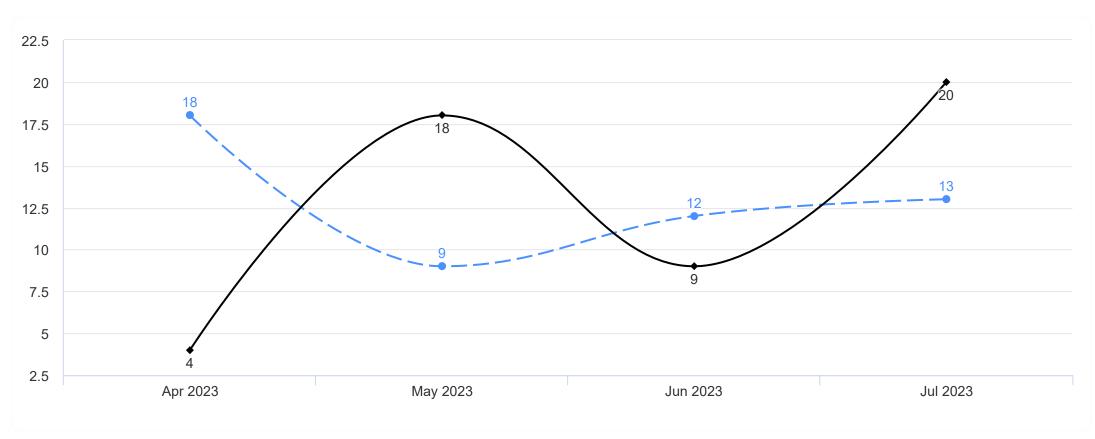
Appendix 6 – Monitoring only Business plan objectives July

Please note in the following graphs the black line represents performance for 2022 - 23, and the blue one the current financial year performance

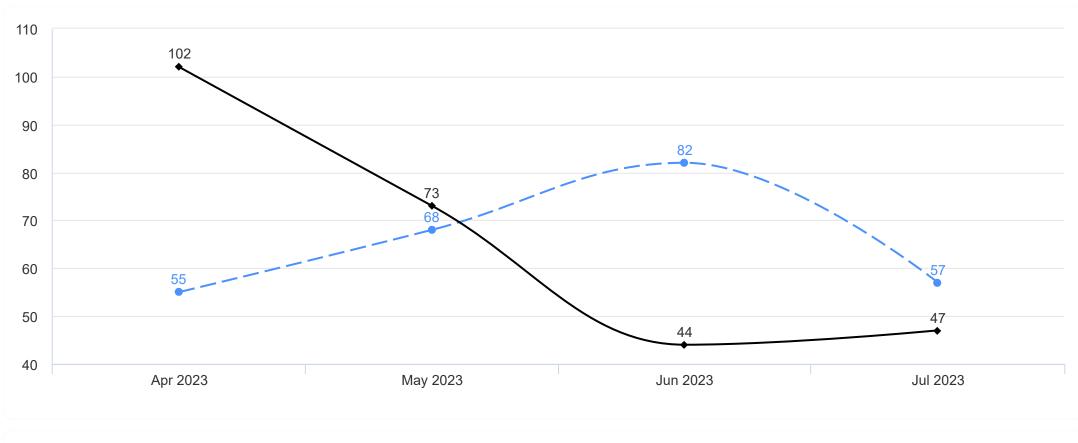


Objective: Homes improved through enforcement action

July: 13

Year to date: 52

We are reporting 7 cases less in comparison with the same period last year, which could be an indication of improvement on housing standards offered by landlords across the district.

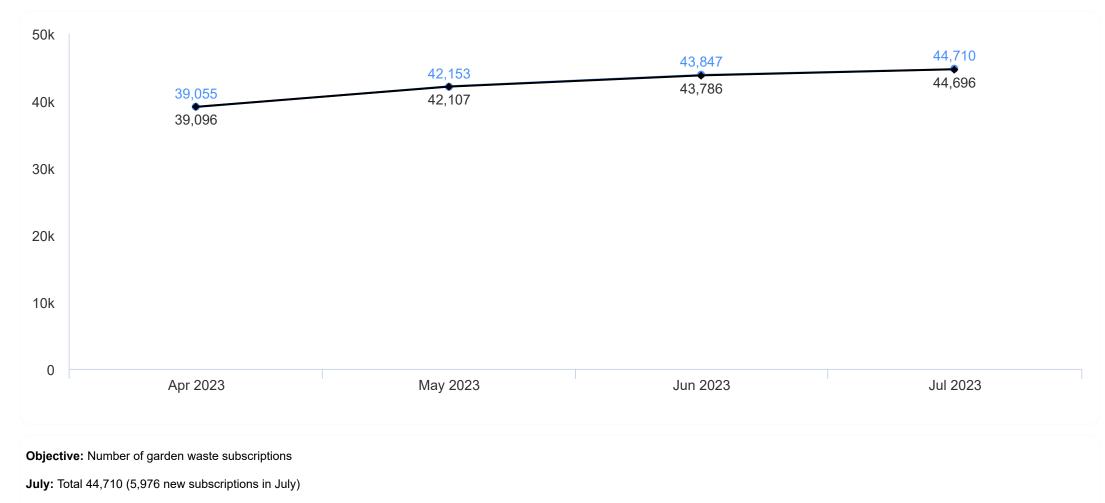


Objective: Number of Housing Standards interventions

July: 57

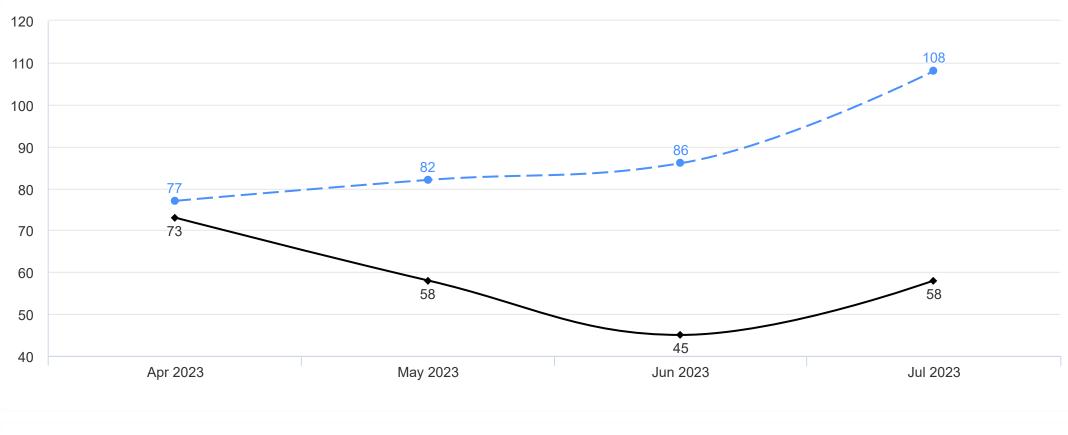
Year to date: 262

We are reporting 10 more interventions than during the same period last year, but a considerable decreased in comparison with previous two months, this could be related to landlords keeping higher standards, hence the reduction in the number of requests received by the team.



Year to date: 44,710

A consistent trend upwards is observed for this objective since the beginning of the financial year, this could be due to the good weather at the beginning of the period and an increased awareness about the service.

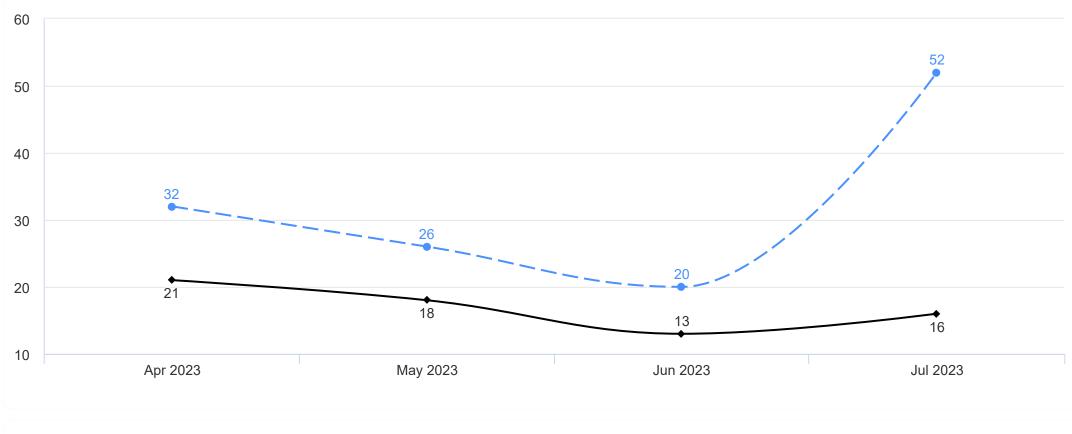


Objective: Number of Illegal Fly Tips

July: 108

Year to date: 383

108 fly tips were reported in July and 89 were investigated. A noticeable increase in the number of illegal fly tips, not just in comparison with the previous year, 234 against 383 so far this year, but also an upwards in-year trend, further study is necessary to present a possible explanation for this increase.



Objective: Number of enforcement notices issued

July: 52

Year to date: 130

27 warning letters were sent, 12 interviews under caution were carried out, and 13 notices were served for fly tipping and waste related offences. We are reporting 36 more enforcement notices issued than during the same period last year, this increase rlates to the previous measure, at least in the case of fly tips.